



Asthma Policy

September 2018





The St. Bart's Academy Trust Asthma Policy

Produced Date:	September 2018
Review Date:	September 2022

Date	Section Amended	Signature

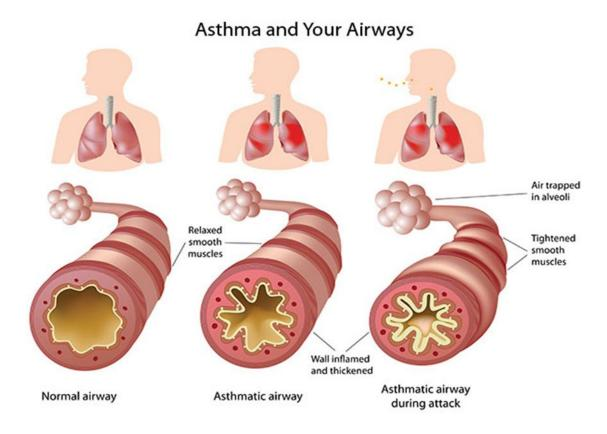


Contents

1.	ASti	nma	4
2.	Astl	hma Register	5
3.	Astl	hma Lead	5
4.	Med	dication & Inhalers	5
5.	Asthma Action Plans		6
6.	Staff Training		6
7.	School Environment		6
8.	Exercise & Activity		6
9.	Asthma Effecting Education		7
10.	Emergency Salbutamol Inhaler		7
11.	Con	nmon Symptoms	9
12.	Astl	hma Attacks	9
13.	Refe	erences	10
Appen	dix 1	Asthma Register	11
Appen	dix 2	School Action Plan	12
Appen	dix 3	Parent Consent Form	13
Appen	dix 4	Parent Advice Letter	14
Appen	dix 5	Asthma Attack Advice	15

1. Asthma

Asthma is a condition that affects small tubes (airways) that carry air in and out of the lungs. When a person with asthma comes into contact with something, that irritates their airways (an asthma trigger), the muscles around the walls of the airways tighten so that the airways become narrower and the lining of the airways becomes inflamed and starts to swell. Sometimes, sticky mucus or phlegm builds up, which can further narrow the airways. These reactions make it difficult to breathe, leading to symptoms of asthma.



As a school, we recognise that asthma is a widespread, serious, but controllable condition. This school welcomes all pupils with asthma and aims to support these children in participating fully in school life. We endeavour to do this by ensuring we have:

- An asthma register
- Up-to-date asthma policy
- An asthma lead
- All pupils with immediate access to their reliever inhaler at all times
- All pupils have an up-to-date asthma action plan
- An emergency salbutamol inhaler
- Ensure all staff have regular asthma training
- Promote asthma awareness pupils, parents and staff

2. Asthma Register

We have an asthma register (Appendix 1) of children within the school, which we update yearly. We do this by asking parents/carers if their child is diagnosed as asthmatic or has been prescribed a reliever inhaler. When parents/carers have confirmed that their child is asthmatic or has been prescribed a reliever inhaler we ensure that the pupil has been added to the asthma register and has:

- An up-to-date copy of their personal asthma action plan
- Their reliever (salbutamol/terbutaline) inhaler in school, labelled with the childs name by the parent / carer.
- Permission from the parents/carers to use the emergency salbutamol inhaler if they require it and their own inhaler is broken, out of date, empty or has been lost.

3. Asthma Lead

It is the responsibility of the asthma lead to manage the asthma register, manage the emergency salbutamol inhalers (please refer to the Department of Health Guidance on the use of emergency salbutamol inhalers in schools, March 2015) and ensure measures are in place so that pupils have immediate access to their inhalers.

4. Medication and Inhalers

All pupils with asthma should have immediate access to their reliever (usually blue) inhaler at all times. The reliever inhaler is a fast acting medication that opens up the airways and makes it easier for the person to breathe.

Some pupils will also have a preventer inhaler, which is usually taken morning and night, as prescribed by the doctor/nurse. This medication needs to be taken regularly for maximum benefit. Pupils should not bring their preventer inhaler to school, as it should be taken regularly as prescribed by their doctor/nurse at home. However, if the pupil is going on a residential trip, we are aware that they will need to take the inhaler with them so they can continue taking their inhaler as prescribed.

Pupils are encouraged to carry their reliever inhaler as soon as they are responsible enough to do so. However, we will discuss this with each pupils parent/carer and teacher. We recognise that all pupils may still need supervision in taking their inhaler.

School staff are not required to administer asthma medicines to pupils except in an emergency, however many children have poor inhaler technique, or are unable to take the inhaler by themselves. Failure to receive their medication could end in hospitalisation or even death. Staff who have had asthma training, and are happy to support pupils as they use their inhaler, can be essential for the well-being of the pupil. School staff who agree to administer medicines are insured by the RPA when acting in agreement with this policy. If we have any concerns over a pupils ability to use their inhaler we will refer them to the school nurse and advise parents/carers to arrange a review with their GP/nurse. Please refer to the Supporting Pupils with Medical Needs for further details about administering medicines.

5. Asthma Action Plans

Asthma UK evidence shows that if someone with asthma uses personal asthma action plan they are four times less likely to be admitted to hospital due to their asthma. As a school, we recognise that having to attend hospital can cause stress for a family. Therefore, we believe it is essential that all children with asthma have a personal asthma action plan to ensure asthma is managed effectively within school to prevent hospital admissions **Appendix 2**.

6. Staff Training

Staff will need regular asthma updates. This training can be provided by the school nursing team or other external organisations.

7. School Environment

The school does all that it can to ensure the school environment is favourable to pupils with asthma. The school has a definitive no-smoking policy. Pupils asthma triggers will be recorded as part of their asthma action plans and the school will ensure that pupils will not come into contact with their triggers, where possible.

We are aware that triggers can include:

- Colds and infection
- Dust and house dust mite
- Pollen, spores and moulds
- Feathers
- Furry animals
- Exercise, laughing
- Stress
- Cold air, change in the weather
- Chemicals, glue, paint, aerosols
- Food allergies
- Fumes and cigarette smoke (Source: Asthma UK)

As part of our responsibility to ensure all pupils are kept safe within the school grounds and on trips away, a risk assessment will be performed by staff. These risk assessments will establish asthma triggers which the children could be exposed to and plans will be put in place to ensure these triggers are avoided, where possible.

8. Exercise and Activity

Taking part in sports, games and activities is an essential part of school life for all pupils. All staff will know which pupils in their class have asthma and all PE teachers at the school will be aware of which pupils have asthma from the school's asthma register.

Pupils with asthma are encouraged to participate fully in all activities. PE teachers will remind pupils whose asthma is triggered by exercise to take their reliever inhaler before the lesson, and to thoroughly warm up and down before and after the lesson.

It is agreed with PE staff that pupils who are mature enough will carry their inhaler with them and those that are too young will have their inhaler labelled and kept in a box at the site of the lesson. If a pupil needs to use their inhaler during a lesson, they will be encouraged to do so.

There has been a large emphasis in recent years on increasing the number of children and young people involved in exercise and sport in and outside of school. The health benefits of exercise are well documented and this is also true for children and young people with asthma. It is therefore important that the school involve pupils with asthma as much as possible in and outside of school.

The same rules apply for out of hours sport as during school hours PE.

9. Asthma Effecting Education

The school are aware that the aim of asthma medication is to allow people with asthma to live a normal life. Therefore, if we recognise that asthma is impacting on the life a pupil, and they are unable to take part in activities, tired during the day, or falling behind in lessons we will discuss this with parents/carers, the school nurse, and suggest they make an appointment with their asthma nurse/doctor. It may simply be that the pupil needs an asthma review, to review inhaler technique, medication review or an updated Personal Asthma Action Plan, to improve their symptoms.

However, the school recognises that pupils with asthma could be classed as having disability due to their asthma as defined by the Equality Act 2010, and therefore may have additional needs because of their asthma.

10. Emergency Salbutamol Inhaler

As a school we are aware of the guidance 'The use of emergency salbutamol inhalers in schools from the Department of Health' (March 2015) which gives guidance on the use of emergency salbutamol inhalers in schools (March 2015).

https://assets.publishing.service.gov.uk/government/uploads/system/uploads/attachment_data/file/416468/emergency_inhalers_in_schools.pdf

As a school we are able to purchase salbutamol inhalers and spacers from community pharmacists without a prescription. Kits can also be brought from the following supplier.

https://www.eurekadirect.co.uk/Medical-Consumables/Inhalers-For-Schools/Emergency-Asthma-Kits

An Asthma Log Folder should also be purchased to provide the necessary documentation required to stay complaint.

https://www.eurekadirect.co.uk/Medical-Consumables/Inhalers-For-Schools/Accessories/Asthma-Log-Folder

Emergency kit(s) should be kept in easily accessible secure locations under the control of staff and checked regularly. They should contain the following:

- A salbutamol metered dose inhaler
- At least two spacers compatible with the inhaler
- Instructions on using the inhaler and spacer
- Instruction on cleaning and storing the inhaler
- Manufacturer's information
- A checklist of inhalers, identified by their batch number and expiry date, with monthly checks recorded
- A note of the arrangements for replacing the inhaler and spacers
- A list of children permitted to use the emergency inhaler
- A record of administration

We understand that salbutamol is a relatively safe medicine, particularly if inhaled, but all medicines can have some adverse effects. Those of inhaled salbutamol are well known, tend to be mild and temporary are not likely to cause serious harm. The child may feel a bit shaky or may tremble, or they may say that they feel their heart is beating faster.

We will ensure that the emergency salbutamol inhaler is only used by children who have asthma or who have been prescribed a reliever inhaler, and for whom written parental consent has been given **Appendix 3**.

The schools asthma lead and team will ensure that:

- On a monthly basis the inhaler and spacers are present and in working order, and the inhaler has sufficient number of doses available.
- Replacement inhalers are obtained when expiry dates approach.
- Replacement spacers are available following use.
- The plastic inhaler housing (which holds the canister) has been cleaned, dried and returned to storage following use, or that replacements are available if necessary. Before using a salbutamol inhaler for the first time, or if it has not been used for 2 weeks or more, shake and release two puffs of medicine into the air.

Any puffs should be documented so that it can be monitored when the inhaler is running out. The inhaler normally has around 200 doses, so when it gets to 150 doses having been used we will replace it.

The spacer cannot be reused. We will replace spacers following use. The inhaler can be reused, so long as it has not come into contact with any bodily fluids. Following use, the inhaler canister will be removed, the plastic inhaler housing and cap will be washed in warm running water, and left to dry in air in a clean safe place. The canister will be returned to the housing when dry and the cap replaced.

Manufacturers' guidelines usually recommend that spent inhalers be returned to the pharmacy to be recycled, rather than being thrown away. Academies should be aware that to do his legally, they should register as a lower-tier waste carrier, as a spent inhaler counts as waste for disposal. Registration only takes a few minutes online, it is free, and does not normally need to be renewed in future years.

https://www.gov.uk/waste-carrier-or-broker-registration

The emergency salbutamol inhaler will only be used by children:

Who have been diagnosed with asthma and prescribed a reliever inhaler OR who have been
prescribed a reliever inhaler AND for whom written parental consent for use of the
emergency inhaler has been given.

The name of these pupils will be clearly written in our emergency kit(s). The parents/carers will always be informed in writing if their child has used the emergency inhaler, so that this information can also be passed onto the GP.

11. Common Symptoms

As a school we require that pupils with asthma have a personal asthma action plan, which can be provided by their doctor / nurse. These plans inform us of the day-to-day symptoms of each pupils asthma and how to respond to them in an individual basis.

However, we also recognise that some of the most common day-to-day symptoms of asthma are:

- Dry cough
- Wheeze (a 'whistle' heard on breathing out) often when exercising
- Shortness of breath when exposed to a trigger or exercising
- Tight chest

These symptoms are usually responsive to the use of the pupils inhaler and rest (e.g. stopping exercise). As per DOH document, they would not usually require the child to be sent home from school or to need urgent medical attention.

12. Asthma Attacks

The school recognises that if all of the above is in place, we should be able to support pupils with their asthma and hopefully prevent them from having an asthma attack. However, we are prepared to deal with asthma attacks should they occur.

All staff will be provided with information on the pupils in their care who suffer from asthma as they progress through the year groups.

The department of health Guidance on the use of emergency salbutamol inhalers in schools (March 2015) states the signs of an asthma attack are:

- Persistent cough (when at rest)
- A wheezing sound coming from the chest (when at rest)
- Difficulty breathing (the child could be breathing fast and with effort, using all accessory muscles in the upper body)
- Nasal flaring
- Unable to talk or complete sentences. Some children will go very quiet
- May try to tell you that their chest 'feels tight' (younger children may express this as tummy ache)

If the pupil is showing these symptoms, we will follow the guidance for responding to an asthma attack recorded below. However, we also recognise that we need to call an ambulance immediately and commence the asthma attack procedure immediately if the pupil:

- Appears exhausted
- Is going blue
- Has a blue/white tinge around lips
- Has collapsed

It goes on to explain that in the event of an asthma attack:

- Keep calm and reassure the child
- Encourage the child to sit up and slightly forward
- Use the child's own inhaler if not available, use the emergency inhaler
- Remain with the child while the inhaler and spacer are brought to them
- Shake the inhaler and remove the cap
- Place the mouthpiece between the lips with a good deal, or place the mask securely over the nose and mouth
- Immediately help the child to take two puffs of salbutamol via the spacer, one at a time.(1 puff to 5 breaths)
- If there is no improvement, repeat these steps up to a maximum of 10 puffs
- Stay calm and reassure the child
- Stay with the child until they feel better
- The child can return to school activities when they feel better
- If you have had to treat a child for an asthma attack in school, it is important that we inform the parents/carers and advise that they should make an appointment with a GP (Appendix 4)
- If the child has had to use 6 puffs or more in 4 hours the parents should be made aware and they should be seen by their doctor/nurse
- If the child does not feel better or you are worried at ANYTIME before you have reached 10 puffs, call 999 FOR AN AMBULANCE and call for parents/carers
- If an ambulance does not arrive in 10 minutes give another 10 puffs in the same way
- A member of staff will always accompany a child taken to hospital by an ambulance and stay with them until a parent or carer arrives

Please see **Appendix 5** for further information.

13. References

- Asthma UK website (2015) https://www.asthma.org.uk/
- Department of Health (2015) Guidance on the use of emergency salbutamol inhaler in schools
 - https://www.gov.uk/government/publications/emergency-asthma-inhalers-for-use-in-schools

Appendix 1

INSERT ACADEMY LOGO

Pupil Asthma Register





PUPIL NAME	ASTHMA PLAN	CONSENT FOR EMERGENCY INHALER
	☐ YES ☐ NO	☐ YES ☐ NO
	☐ YES ☐ NO	☐ YES ☐ NO
	☐ YES ☐ NO	☐ YES ☐ NO
	☐ YES ☐ NO	☐ YES ☐ NO
	☐ YES ☐ NO	☐ YES ☐ NO
	☐ YES ☐ NO	☐ YES ☐ NO
	☐ YES ☐ NO	☐ YES ☐ NO
	☐ YES ☐ NO	☐ YES ☐ NO
	☐ YES ☐ NO	☐ YES ☐ NO
	☐ YES ☐ NO	☐ YES ☐ NO
	☐ YES ☐ NO	☐ YES ☐ NO
	☐ YES ☐ NO	☐ YES ☐ NO
	☐ YES ☐ NO	☐ YES ☐ NO
	☐ YES ☐ NO	☐ YES ☐ NO
	☐ YES ☐ NO	☐ YES ☐ NO
	☐ YES ☐ NO	☐ YES ☐ NO
	☐ YES ☐ NO	☐ YES ☐ NO
	☐ YES ☐ NO	☐ YES ☐ NO
	☐ YES ☐ NO	☐ YES ☐ NO
	☐ YES ☐ NO	☐ YES ☐ NO
	☐ YES ☐ NO	☐ YES ☐ NO
	☐ YES ☐ NO	☐ YES ☐ NO
	☐ YES ☐ NO	☐ YES ☐ NO
	☐ YES ☐ NO	☐ YES ☐ NO
	☐ YES ☐ NO	☐ YES ☐ NO
	☐ YES ☐ NO	☐ YES ☐ NO
	☐ YES ☐ NO	☐ YES ☐ NO
	☐ YES ☐ NO	☐ YES ☐ NO
	☐ YES ☐ NO	☐ YES ☐ NO

Appendix 2

TO BE COMPLETED ON ACADEMY HEADED PAPER

School Action Plan Date:

Name:	Affix photo here
Date of birth:	7411X prioto fiere
Allergies:	
Emergency contact::	
Emergency contact number	
Doctor's phone number:	
Class	
What are the signs that you/your child may be having an asthma attac	k?
Are there any key words that you/your child may use to express their	asthma symptoms?
What is the name of your/your child's reliever medicine and the device	e?
Does your child have a spacer device? (please circle) Yes N	lo
Does your child need help using their inhaler? (please circle) Yes	No
What are your child's known asthma triggers?	
Do you/your child need to take their reliever medicine before exercise	e? (please circle) Yes No
If YES, Warm up properly and take 2 puffs (1 at a time) of the reliever in unless otherwise indicated below:	inhaler 15 minutes before any exercise
I give my consent for school staff to administer/assist my child with th inhaler is clearly labelled and in date.	eir own reliever inhaler as required. Their
Signed Date	
Print Name Relationship to child	

TO BE COMPLETED ON ACADEMY HEADED PAPER

CONSENT FORM: USE OF EMERGENCY SALBUTAMOL INHALER [Insert academy name]

Child showing symptoms of asthma / having asthma attack.

- 1. I can confirm that my child has been diagnosed with asthma / has been prescribed an inhaler [delete as appropriate].
- 2. My child has a working, in-date inhaler, clearly labelled with their name, which they will bring with them to school every day.
- 3. In the event of my child displaying symptoms of asthma, and if their inhaler is not available or is unusable, I consent for my child to receive salbutamol from an emergency inhaler held by the school for such emergencies.

Signed:	Date:
Name (print):	
Child's name:	Class:
Parent's address and contact details:	
Telephone:	E-mail:

TO BE COMPLETED ON ACADEMY HEADED PAPER

SPECIMEN LETTER TO INFORM PARENTS OF EMERGENCY SALBUTAMOL INHALER USE

Child's name:
Class:
Date:
Dear,
[*Delete as appropriate]
This letter is to formally notify you that has had problems with his/her* breathing today. This happened when
A member of staff helped them to use their asthma inhaler.*
They did not have their own asthma inhaler with them, so a member of staff helped them to use the emergency asthma inhaler containing salbutamol. They were given puffs.*
Their own asthma inhaler was not working, so a member of staff helped them to use the emergency asthma inhaler containing salbutamol. They were given puffs.*
Although they soon felt better, we would strongly advise that you have your child seen by your own doctor as soon as possible.
Yours sincerely,

Appendix 5

Symptoms of an asthma attack

- Not all symptoms listed have to be present for this to be an asthma attack
- Symptoms can get worse very quickly
- If in doubt, give emergency treatment.
- Side effects from salbutamol tend to be mild and temporary. These side effects include feeling shaky, or stating that the heart is beating faster.

<u>Cough</u>

A dry persistent cough may be a sign of an asthma attack.

Chest tightness or pain

This may be described by a child in many ways including a 'tight chest', 'chest pain', tummy ache

Shortness of breath

A child may say that it feels like it's difficult to breathe, or that their breath has 'gone away'

Wheeze

A wheeze sounds like a whistling noise, usually heard when a child is breathing out. A child having an asthma attack may, or may not be wheezing.

Increased effort of breathing

This can be seen when there is sucking in between ribs or under ribs or at the base of the throat. The chest may be rising and falling fast and in younger children, the stomach may be obviously moving in and out. Nasal flaring.

<u>Difficulty in speaking</u>

The child may not be able to speak in full sentences

Struggling to breathe

The child may be gasping for air or exhausted from the effort of breathing

CALL AN AMBULANCE IMMEDIATELY, WHILST GIVING EMERGENCY TREATMENT IF THE CHILD

- Appears exhausted
- Has blue/white tinge around the lips
- Is going blue
- Has collapsed

Administering reliever inhaled therapy through a spacer

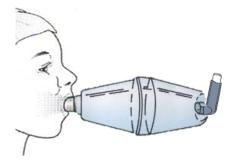
A metered dose inhaler can be used through a spacer device. If the inhaler has not been used for 2 weeks then press the inhaler twice into the air to clear it.

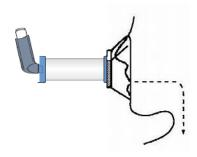
A Spacer might be

- Orange
- Yellow
- Blue
- Clear

A spacer may have

- A mask
- A mouthpiece





- 1. Keep calm and reassure the child
- 2. Encourage the child to sit up
- 3. Remove cap from inhaler
- 4. Shake inhaler and place it in the back of the spacer
- 5. Place mouthpiece in mouth with a good seal, (or if using the mask place securely over the mouth and nose)
- 6. Encourage the child to breathe in and out slowly and gently
- 7. Depress the canister encouraging the child to continue to breathe in and out for 5 breaths
- 8. Remove the spacer
- 9. Wait 30 seconds and repeat steps 2-6
- 10. Assess for improvement in symptoms

Dependent on response steps 2-7 can be repeated according to response up to 10 puffs.

If there is no improvement **CALL 999.** If help does not arrive in 10 minutes give another 10 puffs in the same way.

If the child does not feel better or you are worried **ANYTIME** before you have reached 10 puffs, **call 999** for an ambulance and continue to treat as above.





St. Bart's Multi-Academy Trust c/o Belgrave St. Bartholomew's Academy, Sussex Place, Longton, Stoke-on-Trent, Staffordshire, ST3 4TP www.sbmat.org T: 01782 235524 F: 01782 235525





